Year 11 Activity Survey

Henry Beaufort School
Hampshire
Autumn 2020

Youth Analysis Service Data & Information Team YAS.Team@hants.gov.uk

Glossary of Terms

Common Terms

BME - Black and Minority Ethnic.

DfE - Department for Education.

Destination – The activity of a young person.

E&T - Education and Training.

EET - In Education, Employment or Training.

EOTAS - Educated Other Than At School including Home Educated.

FTE - Full Time Education.

SEND - Special Educational Needs and Disability.

NEET - Not in Education, Employment or Training.

RPA – Raising the Participation Age. (https://www.gov.uk/government/policies/increasing-opportunities-for-young-people-and-helping-them-to-achieve-their-potential/supporting-pages/raising-the-participation-age).

Unknown - Young people whose destination cannot be confirmed.

Destination Categories

Sixth Form College/School – Includes Sixth Form College and School Sixth Form.

FE College - Further Education.

Other Ed inc. Traineeship – Includes Year 11, Higher Education, education outside of area, moved out of area to education, Gap Year students, independent specialist providers, custodial sentences and traineeships.

Non-Emp Training (FT) – Includes full time provider-based foundation learning and supported internships.

Emp (FT) inc. Apprenticeship– Includes full time jobs with training (nb employed and self-employed) and apprenticeships.

EET (no RPA) inc. PT Emp – Includes full time jobs without training and part-time education/ employment/ training.

NEET - Available – Unemployed but potentially available for work.

NEET - Not Available - Unemployed and unavailable for work, e.g. young carers and asylum seekers.

Other – Includes unknowns, moved out of area to unknown activity, pregnancies, teenage parents, illness and unpaid personal development opportunities (nb activities to support young people to enter EET).

Programme Types

Level 3 - A levels – Includes GCE A level, and Vocational A level.

Level 3 - Technical - Includes all vocational programmes run by awarding bodies such as BTEC, CTEC, NVQ etc.

Level 2 - GCSEs - Includes all GCSEs.

Level 2 - Technical – Includes all vocational programmes run by awarding bodies such as BTEC, CTEC, NVQ etc.

Level 1 - Technical – Includes all vocational programmes run by awarding bodies such as BTEC, CTEC, NVQ etc.

Other Education Course incl. Traineeships – Includes continuation years of any programme, traineeships, higher education courses and programme types not specified in the data sent by further education establishments.

Note

Due to rounding of multiple numbers the figures in some tables may not always add up to 100%.

The data relating to the gender of the young people only includes those people who consented to having their gender recorded. As such the totals may not match the expected cohorts where a gender isn't logged.

The cohort for the Activity Survey is based on the previous year 11 September Guarantee cohort. The contents of this Activity Survey booklet will therefore differ from other school statistics published on government websites that are compiled using a different cohort.

Contents

Glossary of Terms	2
• Introduction	5
Careers Adviser Summary	6
 Raising the Participation Age (RPA) Summary 	7
Leaver Destinations	8
Programme Type and Level	12
Leaver Destinations by Gender	14
 September Guarantees and RPA Met 	16
Intended and Actual Destinations	18
Post 16 Establishments Attended	19
• Appendix	21

Introduction

This booklet has been put together by the Youth Analysis Service (YAS) for schools and academies (referred to as establishments in this booklet) across Hampshire. It provides key figures for young people who completed Year 11 on 31st August 2020.

The topics covered in this report are based on the performance measures used by the Department for Education (DfE). Figures are given at establishment and Local Authority (LA) level.

This booklet acts as a resource for establishments to monitor their current performance, to plan future strategies and to spot potential issues before they arise.

This booklet is based on a cohort of young people who were recorded as being academically aged Year 11 and in an establishment in Hampshire as of 31st May 2020. The data relating to the cohort is a snapshot of their status as of 1st November 2020.

The following data and information in this booklet has been compiled from the Client Caseload Information System (CCIS) used by the Youth Support Service (YSS) in Hampshire. The content is generated by a program designed to identify the destinations, as of 1st November 2020, of young people who completed Year 11 in the academic year 2019/20.

Due to Raising the Participation Age (RPA) legislation, as of summer 2014, young people are under a duty to participate in education or training until at least their 18th birthday, although in practice most young people continue until the end of the academic year in which they turn 18 (academic Year 13).

This is an important piece of education legislation with particular relevance to vulnerable young people. As a high performing education sector, nine out of ten young people in Hampshire already progress successfully to post 16 education and training. Due to this legislation, it is now even more important that our services support all young people with participating in post secondary education. Primary responsibility for providing independent and impartial careers guidance on participation options now rests with establishments directly.

Careers Adviser Summary

A summary cannot be provided as the School does not purchase careers guidance from the Hampshire Careers & Employability Service (Hampshire County Council)

For Details please see your careers provider or for more information visit https://www.hants.gov.uk/hampshire-services/services-for-schools/pupil-support/careers skills.participation@hants.gov.uk

Raising the Participation Age (RPA) Summary

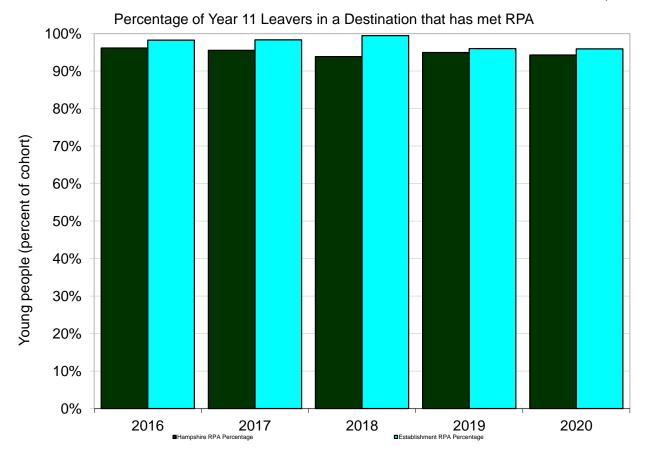
Table 1 shows the percentage of Year 11 leavers who were in a (DfE defined) participating destination for the last 5 years. The 'Other' category includes young people whose destination is unknown or who have moved out of the area, and young people who have a RPA status 'Working towards participation' or 'Temporary Break'.

Table 1.

Destination	2016	2017	2018	2019	2020
RPA Met	12,781	12,471	12,245	12,736	12,832
RPA Not Met	293	268	256	362	241
Other	218	315	544	318	536
Hampshire Total Cohort	13,292	13,054	13,045	13,416	13,609
Hampshire RPA Percentage	96%	96%	94%	95%	94%
RPA Met	225	178	185	168	165
RPA Not Met	4	2	0	2	1
Other	0	1	1	5	6
Establishment Total Cohort	229	181	186	175	172
Establishment RPA Percentage	98%	98%	99%	96%	96%

Graph 1 shows 5 years of participation data for Henry Beaufort School and Hampshire as a whole, providing a comparison between the two levels.





Hampshire Leaver Destinations (2016-2020)

Table 2a shows the number of Year 11 leavers who were in each destination category for the last 5 years at LA level. Table 2b shows the same data as percentages.

The figures have been grouped into 9 categories so the data can be displayed more clearly. The Destination Category table in the glossary on page 2 defines each category.

Table 2a.

Destination	2016	2017	2018	2019	2020
Sixth Form College/School	6,929	6,613	6,486	6,742	6,923
FE College	5,046	5,212	5,229	5,359	5,401
Other Ed inc. Traineeship	153	21	79	45	32
Non-Emp Training (FT)	19	39	24	44	27
Emp (FT) inc. Apprenticeship	634	586	427	546	449
Participating Total	12,781	12,471	12,245	12,736	12,832
EET (no RPA) inc. PT Emp	168	158	158	234	142
NEET - Available	119	104	87	111	93
NEET - Not Available	6	6	11	17	6
Not Participating Total	293	268	256	362	241
Other	218	315	544	318	536
Total	13,292	13,054	13,045	13,416	13,609

Table 2b.

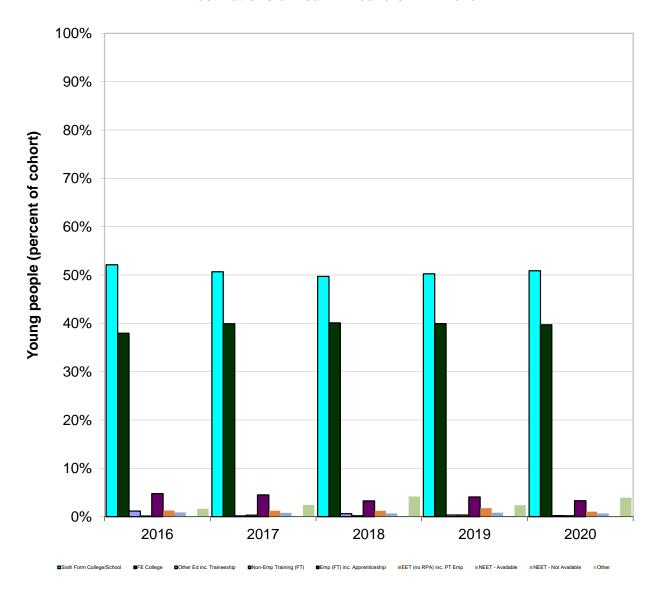
Destination	2016	2017	2018	2019	2020
Sixth Form College/School	52.1%	50.7%	49.7%	50.3%	50.9%
FE College	38.0%	39.9%	40.1%	39.9%	39.7%
Other Ed inc. Traineeship	1.2%	0.2%	0.6%	0.3%	0.2%
Non-Emp Training (FT)	0.1%	0.3%	0.2%	0.3%	0.2%
Emp (FT) inc. Apprenticeship	4.8%	4.5%	3.3%	4.1%	3.3%
Participating Total	96.2%	95.5%	93.9%	94.9%	94.3%
EET (no RPA) inc. PT Emp	1.3%	1.2%	1.2%	1.7%	1.0%
NEET - Available	0.9%	0.8%	0.7%	0.8%	0.7%
NEET - Not Available	0.0%	0.0%	0.1%	0.1%	0.0%
Not Participating Total	2.2%	2.1%	2.0%	2.7%	1.8%
Other	1.6%	2.4%	4.2%	2.4%	3.9%
Total	100.0%	100.0%	100.0%	100.0%	100.0%

Hampshire Leaver Destinations (2016-2020)

Graph 2 shows that over the last 5 years, across Hampshire, the majority of Year 11 leavers have gone on to either 'College FE' or 'Sixth Form'.

Graph 2.

Destinations of Year 11 Leavers - LA Level



Establishment Leaver Destinations (2016-2020)

Table 3a shows the number of Year 11 leavers who were in each destination category for the last 5 years for Henry Beaufort School. Table 3b shows the same data as percentages.

Table 3a.

Destination	2016	2017	2018	2019	2020
Sixth Form College/School	173	122	144	132	115
FE College	42	48	37	33	48
Other Ed inc. Traineeship	2	0	1	0	0
Non-Emp Training (FT)	0	0	0	0	0
Emp (FT) inc. Apprenticeship	8	8	3	3	2
Participating Total	225	178	185	168	165
EET (no RPA) inc. PT Emp	3	1	0	2	0
NEET - Available	1	1	0	0	1
NEET - Not Available	0	0	0	0	0
Not Participating Total	4	2	0	2	1
Other	0	1	1	5	6
Total	229	181	186	175	172

Table 3b.

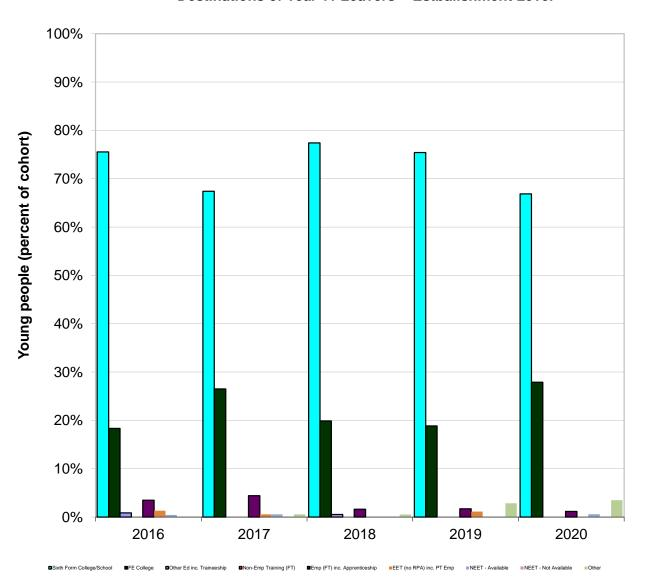
Destination	2016	2017	2018	2019	2020
Sixth Form College/School	75.5%	67.4%	77.4%	75.4%	66.9%
FE College	18.3%	26.5%	19.9%	18.9%	27.9%
Other Ed inc. Traineeship	0.9%	0.0%	0.5%	0.0%	0.0%
Non-Emp Training (FT)	0.0%	0.0%	0.0%	0.0%	0.0%
Emp (FT) inc. Apprenticeship	3.5%	4.4%	1.6%	1.7%	1.2%
Participating Total	98.3%	98.3%	99.5%	96.0%	95.9%
EET (no RPA) inc. PT Emp	1.3%	0.6%	0.0%	1.1%	0.0%
NEET - Available	0.4%	0.6%	0.0%	0.0%	0.6%
NEET - Not Available	0.0%	0.0%	0.0%	0.0%	0.0%
Not Participating Total	1.7%	1.1%	0.0%	1.1%	0.6%
Other	0.0%	0.6%	0.5%	2.9%	3.5%
Total	100.0%	100.0%	100.0%	100.0%	100.0%

Establishment Leaver Destinations (2016-2020)

Comparing graph 3 with graph 2 shows the percentage of Year 11 leavers from Henry Beaufort School who are now in 'FE College' is lower than the Hampshire percentage but the percentage in 'Sixth Form College/School' is higher than the Hampshire percentage.

Graph 3.

Destinations of Year 11 Leavers - Estbalishment Level



Hampshire Programme Type and Level

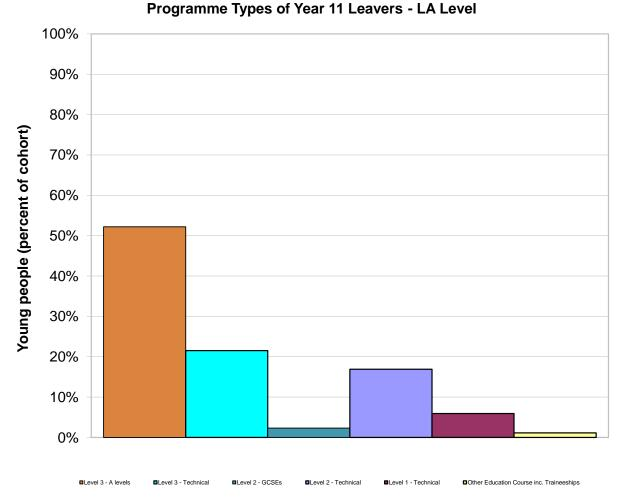
Table 4 shows the programme types (as both a number and a percentage) of Year 11 leavers who went on to full time education across Hampshire.

Table 4.

Programme Type	To	tal
Level 3 - A levels	6,442	52%
Level 3 - Technical	2,656	22%
Level 2 - GCSEs	288	2%
Level 2 - Technical	2,086	17%
Level 1 - Technical	732	6%
Other Education Course inc. Traineeships	137	1%
Education Total	12,341	100%

The figures have been grouped into 7 categories so the data can be displayed more clearly. The Programme Type table in the glossary on page 2 defines each category.

Graph 4.



Establishment Programme Type and Level

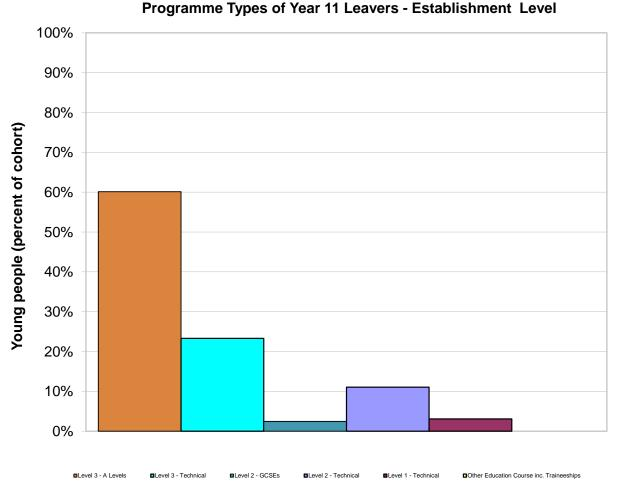
Table 5 shows the programme types (as both a number and a percentage) of Year 11 leavers who went on to full time education from Henry Beaufort School.

Table 5.

Programme Type	То	tal
Level 3 - A Levels	98	60%
Level 3 - Technical	38	23%
Level 2 - GCSEs	4	2%
Level 2 - Technical	18	11%
Level 1 - Technical	5	3%
Other Education Course inc. Traineeships	0	0%
Education Total	163	100%

Comparing graph 5 with graph 4 shows that the percentage of Year 11 leavers going into education from Henry Beaufort School who are now enrolled on 'Level 2 - Technical is lower than the Hampshire percentage but 'Level 3 - A levels is higher than the Hampshire percentage.

Graph 5.



Hampshire Leaver Destinations by Gender

Table 6 shows the destinations of Year 11 leavers, at LA level, by gender.

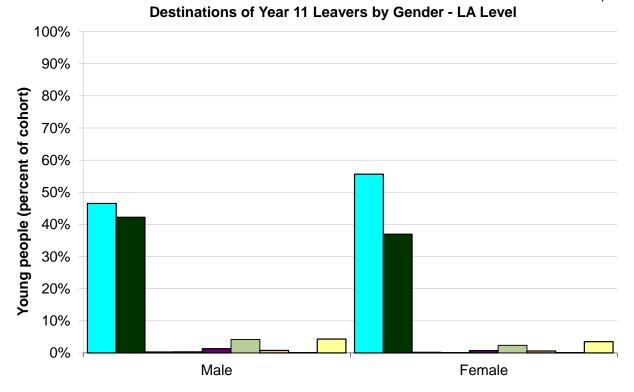
Table 6.

B				rabio o.
Destination	M	ale	Fen	nale
Sixth Form College/School	3,293	46%	3,629	56%
FE College	2,990	42%	2,410	37%
Other Ed inc. Traineeship	19	0%	13	0%
Non-Emp Training (FT)	23	0%	4	0%
Emp (FT) inc. Apprenticeship	295	4%	154	2%
Participating Total	6,620	93%	6,210	95%
EET (no RPA) inc. PT Emp	95	1%	47	1%
NEET - Available	55	1%	38	1%
NEET - Not Available	5	0%	1	0%
Not Participating Total	155	2%	86	1%
Other	307	4%	229	4%
Total	7,082	100%	6,525	100%

Graph 6 shows that the general trend across Hampshire is for the majority of both genders to go on to post 16 education, with Sixth Form College/School being the more common destination. This is to be expected as a result of the balance of Sixth Form Colleges/Schools and FE Colleges in Hampshire.

The percentage of Year 11 leavers not meeting RPA requirements (nb in a non-participating destination or 'Other' destination) is low for both genders (7% for males and 5% for females).

Graph 6.



Sixth Form College/School ®FE College ©Other Ed inc. Traineeship ®Non-Emp Training (FT) ®EET (no RPA) inc. PT Emp ®Emp (FT) inc. Apprenticeship ®NEET - Available ®NEET - Not Available ©Other

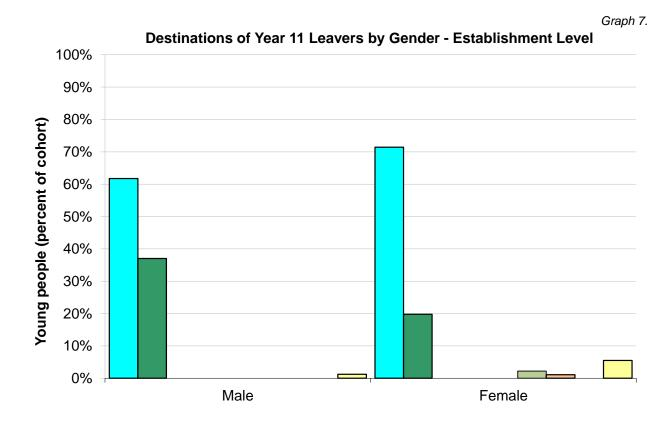
Establishment Leaver Destinations by Gender

Table 7 shows the destinations of Year 11 leavers, for Henry Beaufort School, by gender.

Table 7.

Destination	Ma	ale	Fen	nale
Sixth Form College/School	50	62%	65	71%
FE College	30	37%	18	20%
Other Ed inc. Traineeship	0	0%	0	0%
Non-Emp Training (FT)	0	0%	0	0%
Emp (FT) inc. Apprenticeship	0	0%	2	2%
Participating Total	80	99%	85	93%
EET (no RPA) inc. PT Emp	0	0%	0	0%
NEET - Available	0	0%	1	1%
NEET - Not Available	0	0%	0	0%
Not Participating Total	0	0%	1	1%
Other	1	1%	5	5%
Total	81	100%	91	100%

Graph 7 shows, amongst Year 11 leavers from Henry Beaufort School, females are more likely to go on to 'Sixth Form College/School' than males are, whereas a higher percentage of males than females move into 'FE College'.



■Sixth Form College/School ■FE College ■Other Ed inc. Traineeship ■Non-Emp Training (FT) ■EET (no RPA) inc. PT Emp ■Emp (FT) inc. Apprenticeship ■NEET - Available ■NEET - Not Available ■Other

Year 11 Activity Survey 2020

Hampshire September Guarantees and RPA Met

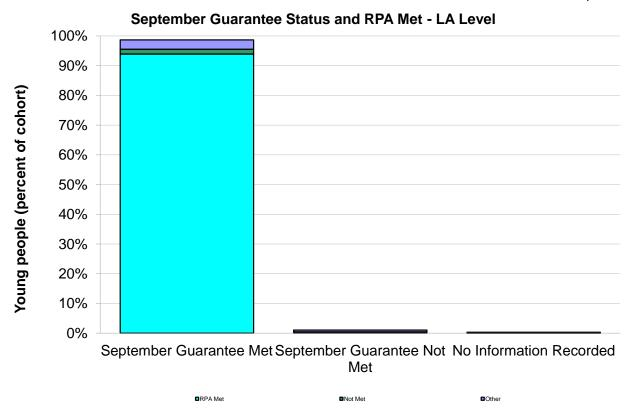
September Guarantees should give Year 11 leavers the opportunity to enter a destination that meets RPA. The height of the bars on graph 12 show the percentage of young people who received a September Guarantee. The colour of the bar shows the proportion of those young people who are now in a destination that meets RPA. The majority of people who had a guarantee went on to meet RPA, which shows the effectiveness of the September Guarantee process.

Table 12 compares the number of Year 11 leavers who had a September Guarantee with the number now in a destination that meets the RPA requirements at LA level (see appendix for the destination types that count as 'RPA Met').

Table 12.

September Guarantee Status	RPA Met?	Tota	
	RPA Met	12,781	94%
September Guarantee Met	Not Met	221	2%
	Other	426	3%
Guarantee Total		13,428	99%
September Guarantee Not Met	RPA Met	31	0%
	Not Met	29	0%
	Other	83	1%
No Guarantee Total		143	1%
	RPA Met	10	0%
No Information Recorded	Not Met	1	0%
	Other	27	0%
Not Recorded Total		38	0%
Grand Total		13,609	100%

Graph 12.



Establishment September Guarantees and RPA Met

Table 13 compares the number of young people who had a September Guarantee with the number now in a destination that meets the RPA requirements for Henry Beaufort School.

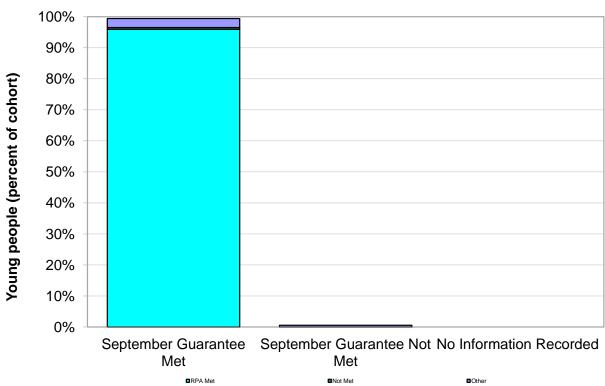
Graph 13 shows that of the Year 11 leavers from Henry Beaufort School who had a September Guarantee most are now in a destination that meets the RPA requirements.

Table 13.

September Guarantee Status	RPA Met?	То	Total	
	RPA Met	165	96%	
September Guarantee Met	Not Met	1	1%	
	Other	5	3%	
Guarantee Total		171	99%	
September Guarantee Not Met	RPA Met	0	0%	
	Not Met	0	0%	
	Other	1	1%	
No Guarantee Total	·	1	1%	
	RPA Met	0	0%	
No Information Recorded	Not Met	0	0%	
	Other	0	0%	
Not Recorded Total	<u>.</u>	0	0%	
Grand Total		172	100%	

Graph 13.

September Guarantee Status and RPA Met - Establishment Level



Intended and Actual Destinations

Tables 14a and 14b show the Intended Destinations of Year 11 leavers and whether their current destination is the same as their intended. Table 14a shows this at LA level and Table 14b at establishment level.

Hampshire Table 14a.

				rabio i ia.
Intended Destination	Int Dest:	Int Dest: Not	Other	Total
	Met	Met		
Education	10,759	347	218	11,324
Training - incl. Appenticeship	448	43	55	546
Destination not meeting RPA	34	0	8	42
Undecided	71	0	12	83
No Information Obtained	1,371	0	243	1,614
Total	12,683	390	536	13,609

Henry Beaufort School

Table 14b.

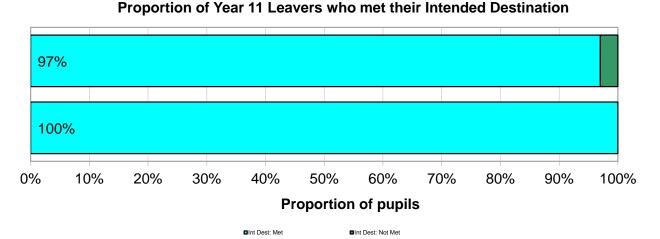
Intended Destination	Int Dest:	Int Dest: Not	Other	Total
	Met	Met		
Education	1	0	0	1
Training - incl. Appenticeship	1	0	0	1
Destination not meeting RPA	0	0	0	0
Undecided	0	0	0	0
No Information Obtained	164	0	6	170
Total	166	0	6	172

Tables 14a and 14b show that overall the majority of Year 11 leavers do go on to a destination that matches their intended destination.

Graph 14 compares the proportion of Hampshire leavers who go on to their intended destination with the proportion of Henry Beaufort School leavers who did so. The 'Other' category figures have not been included in graph 14, as the relevant information is not available to put them in either category.

As graph 14 shows, the proportion of Henry Beaufort School leavers going on to their intended destination is higher the Hampshire average.

Graph 14.



Post 16 Establishments Attended

Certain factors can greatly influence the appeal of a post 16 educational establishment, such as the type of courses offered. Table 15 shows the establishments attended, as of 1st November 2020, by the Year 11 leavers from Henry Beaufort School who continued in full-time education at establishment level. The figures include young people repeating a year of statutory education.

This data is only for the three most popular establishments. Year 11 leavers also attended Eastleigh College, Queen Mary's College, Barton Peveril Sixth Form College, Henry Beaufort School, Alton College, Andover College and The Bournemouth and Poole College.

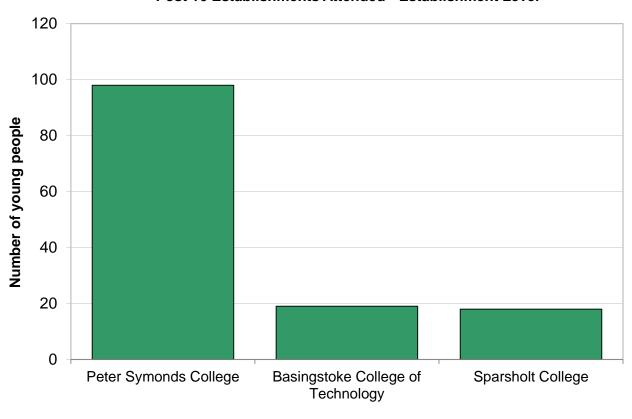
Table 15.

Graph 15.

Establishment Attended	Total
Peter Symonds College	98
Basingstoke College of Technology	19
Sparsholt College	18
Grand Total	135

Graph 15 shows the number of people who have gone on to each educational establishment.

Post 16 Establishments Attended - Establishment Level



■Total

Appendix

This appendix outlines how the DfE destination types have been grouped in the Activity Survey.

Booklet Category	DfE Destinations Included	Education and training	Meet the duty to participate	EET, NEET, NK
Sixth Form	FTE – school sixth-form	FTE	Participating	EET
College/School	FTE – sixth-form college	FTE	Participating	EET
FE College	FTE – further education	FTE	Participating	EET
	FTE – higher education	FTE	Participating	EET
Other Edine	Gap year students	-	Participating	EET
Other Ed inc. Traineeship	FTE - other	FTE	Participating	EET
Traineeship	Independent specialist provider	FTE	Participating	EET
	Traineeship	WBL	Participating	EET
	EFA/SFA funded WBL	WBL	Participating	EET
Non-Emp	Other Training	Other	Participating	EET
Training (FT)	Training through Work Programme	Other		EET
	Supported internship	WBL	Participating	EET
	Apprenticeship	Apprentice	Participating	EET
	FT employment with study (regulated qual)	E&T	Participating	EET
Emp (FT) inc.	Employment with training (other)	-	-	EET
Apprenticeship	Self-employment	-	-	EET
	Self-employment with study (regulated qualification)	E&T	Participating	EET
	Work not for reward with study (regulated qualification)	E&T	Participating	EET
	Part time education	PTE	-	EET
EET (no	Employment without training	-	-	EET
RPA) inc. PT	Temporary employment	-	-	EET
Emp	Part time employment	-	-	EET
	Reengagement provision	-	WT	EET
NEET	Working not for reward	-	-	NEET
NEET - Available	Not yet ready for work or learning	-	-	NEET
Available	Seeking employment, education or training	-	-	NEET
	Carer	-	-	NEET
NEET - Not	Not available on religious grounds	-	-	NEET
Available	Unlikely ever to be economically active	-	-	NEET
	Not available – other reason	-	-	NEET
	Start date agreed - other	_	<u>-</u>	NEET
Other -	Start date agreed (RPA Compliant)	<u>-</u>	WT	NEET
	Teenage parent	-	TB	NEET
	Illness	<u>-</u>	TB	NEET
	Pregnancy	-	TB	NEET
	Current situation not known	-	-	Not known
	Cannot be contacted	<u>-</u>	<u>-</u>	Not known
	Refused to disclose activity	-	-	Not known

		<u> </u>
Glossary		
PTE - Part Time Education		
TB - Temporary Break		
WBL - Work Based Learning		
WT - Working Towards		

Destination meets RPA Destination does not meet RPA

Key:

Unknown/Moved Away