

Accelerated Reader

User Guide



Student Login

Click on the link below to access Renaissance Place: <u>https://ukhosted110.renlearn.co.uk/2239760/</u>

OR

access it via the Library section of the website (Students -> Library -> Accelerated Reader)

OR Click on the link in the Student Resources area of the website

My files >	Beaufort Work From Home > Library	Resources 🖉			
D	Name \vee	Modified \vee	Modified By \smallsetminus	File size \vee	Sharing
	Link - Accelerated Reader.url	November 3	Sharepoint Administrator	133 bytes	${\rm g}^{\rm Q}$ Shared
٢	Link - E-Books.url	November 3	Sharepoint Administrator	133 bytes	${\rm g}^{\rm Q}$ Shared
٢	Link - E-Chalk.url	November 3	Sharepoint Administrator	161 bytes	${\rm g}^{\rm Q}$ Shared
٢	Link - Eclipse.url	November 3	Sharepoint Administrator	139 bytes	${\rm g}^{\rm R}$ Shared
•	Link - The Day.url	November 3	Sharepoint Administrator	111 bytes	${\rm g}^{\rm R}$ Shared
e	Student Guide - eBook Platform.pdf	June 30	Sharepoint Administrator	3.90 MB	${\rm g}^{\rm R}$ Shared
	Student Guide - Eclipse.pdf	November 4	Sharepoint Administrator	2.27 MB	$g^{\boldsymbol{R}}$ Shared



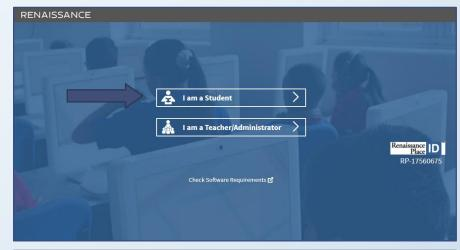
Student Login

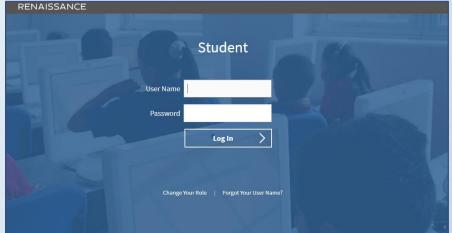
Click 'I am a Student'

Log in with the User Name and Password given to you in your Library Lesson

Username: School email address

Password: Set by student



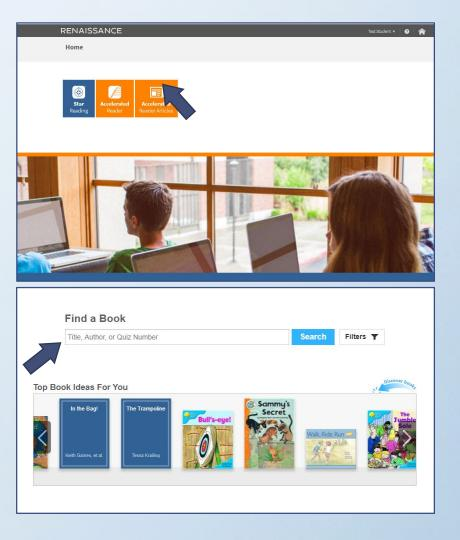




Accelerated Reader – Search for Books

Click the orange 'Accelerated Reader' tile

Type the author or title of the book in the search bar to find a book

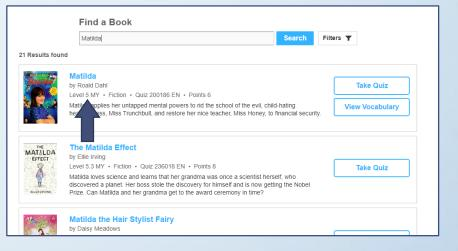


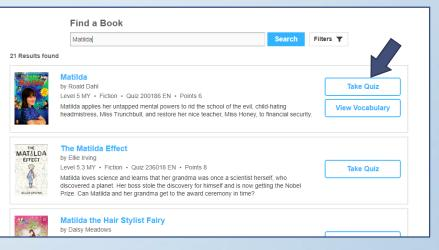


Accelerated Reader – Search for Books

See the Book Level here

If you have finished the book click on 'Take Quiz'







Accelerated Reader – Take Quizzes

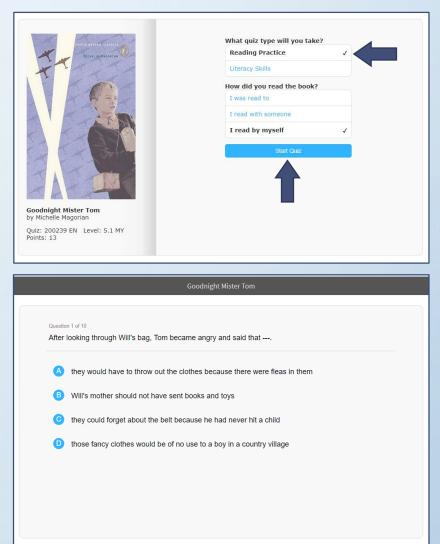
When you have found the book that you have read and clicked on 'Take Quiz' you will see this screen

Select 'Reading Practice'

Select how you read the book

Click 'Start Quiz'

Work through the questions in your own time





Accelerated Reader – Take Quizzes

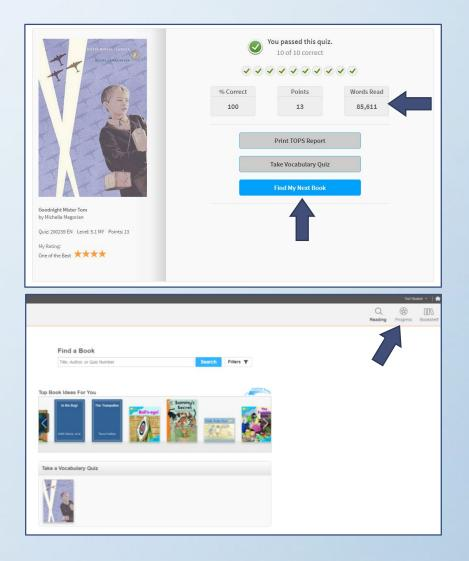
Get your score immediately

See how many words you have read

See how many points you have got for this quiz

Click on 'Find My Next Book' for suggestions on what to read next

On the home page click on the 'Progress' icon to view overall progress

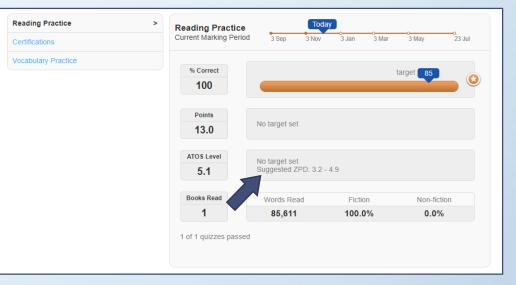




Accelerated Reader – Keep Track

Here you can see:

- Quizzes you have passed
- Number of words read
- Points scored
- Percentage of fiction & non-fiction read
- Your suggested AR Level (ZPD)



By clicking on the 'Bookshelf' icon you can see the books you have read, your quiz score (%) and how many stars you awarded each book





Accelerated Reader – FAQs

Am I only allowed to read books with an AR Level?

No, you can read other books that do not have an AR Level if you like. If it is a book you have at home, from the public library or as an eBook it is worth using the search on Renaissance Place to check if it has an AR Level and a quiz. Remember the more quizzes you take the more points and 'words read' you will have!

Can I read books with a lower or higher AR Level?

Yes, you are allowed to read books of lower and higher levels but try to read as many as you can within your suggested level, or higher if you like. This will help you stretch yourself more and improve your reading skills.

Do the eBooks available on Wheelers have an AR Level?

A lot of the eBooks do have an AR Level. Unfortunately it doesn't tell you the level on the Wheelers website but you can search for the title on Renaissance Place.

What happens if I forget my username or password?

You can talk to me (Mrs Ireland) in your library lesson or your English teacher, and we will reset it for you. You can also send an email to <u>library@beaufort.hants.sch.uk</u>